

## Actuating Myself: Designing Hand-Games Incorporating Electrical Muscle Stimulation

Rakesh Patibanda rakesh@exertiongameslab.org Exertion Games Lab, Monash University Clayton, Australia

Aryan Saini aryan@exertiongameslab.org Exertion Games Lab, Monash University Clayton, Australia Xiang Li Xi'an Jiaotong-Liverpool University Suzhou, China Exertion Games Lab, Monash University Melbourne, Australia xiang.li18@student.xjtlu.edu.cn

Chris Hill
Christian.N.Hill@colorado.edu
ATLAS Institute, University of
Colorado
Boulder Boulder, CO, United States

Florian 'Floyd' Mueller floyd@exertiongameslab.org Exertion Games Lab, Monash University Clayton, Australia Yuzheng Chen
Xi'an Jiaotong-Liverpool University
Suzhou, China
Exertion Games Lab, Monash
University
Melbourne, Australia
yuzheng.chen18@student.xjtlu.edu.cn

Elise van den Hoven Elise.VandenHoven@uts.edu.au University of Technology Sydney Sydney, Australia Eindhoven University of Technology Eindhoven, Netherlands



Figure 1: (A, B and C) shows a participant playing Slap-me-if-you-can. (A) participant (with an accelerometer) about to slap their EMS hand with electrodes. (B) EMS hand moves towards their body to avoid the non-EMS hand's hit. (C) shows a game round where the non-EMS hand hits their EMS hand. (D, E and F) shows a participant playing 3-4-5 (EMS Hand = "odds" and non-EMS hand = "evens"). (D) the participant is thinking of the number to roll with the non-EMS hand. (E) The non-EMS hand rolls a four while the EMS hand is actuated. (F) The EMS hand rolls three and "wins" the game round (sum of 7(=4+3)).

Permission to make digital or hard copies of part or all of this work for personal or classroom use is granted without fee provided that copies are not made or distributed for profit or commercial advantage and that copies bear this notice and the full citation on the first page. Copyrights for third-party components of this work must be honored. For all other uses, contact the owner/author(s). CHI PLAY '21, Oct 18–21, 2021, Virtual Event

© 2021 Copyright held by the owner/author(s).

ACM ISBN 978-1-4503-8356-1/21/10. https://doi.org/10.1145/3450337.3483464

#### ABSTRACT

Motor movements are performed while playing hand-games such as Rock-paper-scissors or Thumb-war. These games are believed to benefit both physical and mental health and are considered cultural assets. Electrical Muscle Stimulation (EMS) is a technology that can actuate muscles, triggering motor movements and hence offers an opportunity for novel play experiences based on these traditional hand-games. However, there is only limited understanding of the

design of EMS games. We present the design and evaluation of two games inspired by traditional hand-games, "Slap-me-if-you-can" and "3-4-5", which incorporate EMS and can be played alone, unlike traditional games. A thematic analysis of the data collected revealed three themes: 1) Gameplay experiences and influence of EMS hardware, 2) Interaction with EMS and the calibration process and, 3) Shared control and its effect on playing EMS games. We hope that an enhanced understanding of the potential of EMS to support hand-games can aid the advancement of movement-based games as a whole.

#### CCS CONCEPTS

• **Human-centered computing** → *Human computer interaction* (*HCI*); Interaction paradigms;

#### **KEYWORDS**

Movement-based games, Electrical Muscle Stimulation, Bodily games, Game design, Integrated Play, Hand games, EMS Games

#### **ACM Reference Format:**

Rakesh Patibanda, Xiang Li, Yuzheng Chen, Aryan Saini, Chris Hill, Elise van den Hoven, and Florian 'Floyd' Mueller. 2021. Actuating Myself: Designing Hand-Games Incorporating Electrical Muscle Stimulation. In *CHI PLAY '21: ACM Annual Symposium on Computer-Human Interaction in Play, Oct 18–21, 2021, Virtual Event.* ACM, New York, NY, USA, 8 pages. https://doi.org/10.1145/3450337.3483464

#### 1 INTRODUCTION

There are many traditional hand-games [8, 14, 21]. These games see players move their hand(s) and generally require two players. There are endurance games such as Hot-hands<sup>1</sup> and Thumb-war<sup>2</sup>, finger-counting games such as Odds-and-evens<sup>3</sup>, Morra<sup>4</sup>; and chance games such as Rock-paper-scissors<sup>5</sup>. These hand-games are often played by children, across various cultures [7]. They are believed to help the early development of sensory skills [36] and are valuable to shape cognitive, physical and social skills [21].

The Human-Computer Interaction (HCI) game community is interested in designing Movement-based Games [3, 12, 19, 23, 29, 33, 34], partially because they offer mental and physical health benefits [1, 4, 15, 20, 28, 31, 33, 38]. Movement-based games are digital games in which the player's motor movements influence the game's outcome [32]. These movements can now be actuated using Electrical Muscle Stimulation (EMS). This technology induces a small amount of electricity into the body using electrodes attached, making the muscles contract and thus moving the body involuntarily [22] (Fig. 1). We believe there is an opportunity with EMS to create hand-games that can be played with oneself. However, designing games by incorporating EMS is not well understood.

In this paper, we present two EMS hand-games (Fig. 1), *Slap-me-if-you-can* and *3-4-5*. We articulate the technical setup, design and present preliminary findings in the form of three themes by analysing player interviews: a) Gameplay experiences and influence of EMS hardware, b) Interaction with EMS and the calibration

process and, c) Shared control and its effect on playing EMS games. We believe that while such games could be played if no co-players are available, they can also be played to understand one's own body, which is beneficial for our overall well-being [9, 27]. Ultimately, we hope that understanding the design of games incorporating EMS extends our knowledge of movement-based games.

#### 2 RELATED WORK

Our article builds primarily on prior social science work on playing traditional games involving bodily movement and prior theoretical work on movement-based games in HCI.

## 2.1 Playing Traditional Games

Traditional games involving bodily movements are associated with benefitting mental skills, sharpened motor skills, improved control and balance, enhanced hand-eye coordination, increased spatial awareness and enhanced social skills [16–18, 21]. *Hand-games* are examples of traditional games played across continents, and various cultures [7]. *Rock-paper-scissors*, *Odds-and-evens*, to name a few, are examples of games involving hand movements. These games are characterised to have simple rules, rely on quick hand movements, require a minimum of two players and do not need any other game objects to play. Research suggests that these games can teach life lessons and help develop fond memories essential for the healthy and holistic development of an individual [21].

### 2.2 Movement-based Games in HCI

Playing games involving bodily movements require players to exert physical effort [30, 32]. When it comes to digital movement-based games, we often find them using a screen; however, we are intrigued by the simplicity of hand-games and therefore are interested in screenless movement-based games. For example, *i-dentity* [11] is a collaborative movement-based four-player game (three spies, one interrogator). The interrogator needs to find the leader of the spies. The game conceals their identity when the leader moves by lighting up the PlayStation Move controllers of both the spies and their leader. We used this design tactic in our EMS games by concealing information on how the EMS hand moves by not using visual output.

We also learnt from previous movement-based games work that considered ambiguity [13, 30]. Intangle [10] is an example of a PlayStation Move controller only game that utilises ambiguity in the form of computer instructions that guide players and challenge them to press buttons on another player's controller who is not easily reachable. The randomness of the computer's instructions facilitates ambiguity and always ends by entangling the players' bodies in various ways, facilitating a physical challenge. While ambiguity is facilitated using an external device in this game, we utilise the player's body to make it challenging for the player to predict their ambiguous hand movements.

These games explored the design of movement-based games, but they require another player and hence cannot be played alone. We acknowledge that there have been preliminary explorations of games using EMS [24, 25]. However, these games have been part of a contribution [26] that does not explore or contribute to the design

<sup>&</sup>lt;sup>1</sup>https://www.youtube.com/watch?v=8YMo4TBSBNc

<sup>&</sup>lt;sup>2</sup>https://en.wikipedia.org/wiki/Thumb\_war

<sup>&</sup>lt;sup>3</sup>https://en.wikipedia.org/wiki/Odds\_and\_evens\_(hand\_game)

<sup>&</sup>lt;sup>4</sup>https://en.wikipedia.org/wiki/Morra\_(game)

 $<sup>^5</sup>$ https://en.wikipedia.org/wiki/Rock\_paper\_scissors

of movement-based games, thus highlighting the opportunity to understand the **design of games by incorporating EMS**.

# 3 HAND-GAMES INCORPORATING ELECTRICAL MUSCLE STIMULATION

We designed two games inspired by traditional hand-games: *Slap-me-if-you-can* and *3-4-5*. In this section, we describe the technical setup and then articulate the design.

## 3.1 Technical Setup

The prototype employs a custom device, as shown in Fig. 2 (see Appendix A2 for the schematic diagram). The essential components are: a) Accelerometer (GY-BNO08X) that player holds in their non-EMS hand (see (Fig. 2A). b) Digital push-button (Fig. 2A) - players press before starting each round of play, c) EMS device built as outline on [6] and, d) Electrodes that are colour coded to help players in attaching them to their body (Fig. 2).

## 3.2 Designing Slap-me-if-you-can

Slap-me-if-you-can is a reaction type of a hand-game. Playing the original Hot-hands game requires two players, and two game rounds are explained using Fig. 3. Each round begins with a player counting down from three. Doe's hands, which are placed below John's, try to slap John's hands as quickly as possible at the end of the countdown, while John needs to react quickly and avoid Doe's slap. Here, the focus is on listening to the countdown carefully and paying attention to when it ends.

Our version of the *Hot-hands* game can be played by a single player. The starting position of the players' hands is shown in Fig. 1A. The countdown from three with which players know that the game begins when playing the original version is replicated with the players pushing a digital push button (Fig. 2A). This action triggers a red coloured electrode attached to their flexor digitorum profundus muscle on the anterior part of their forearm (Fig. 2C). This electrode makes their wrist gently curl three times inwards, standing for the 3-2-1 countdown. The game's goal is for the player to slap their EMS hand with their non-EMS hand, in which they hold an accelerometer. Electrodes (black colour to indicate ground (anode) and green colour for the cathode - Fig. 2B) are used to overlap the extensor carpi radialis longus and extensor carpi ulnaris muscles on the posterior part of the player's forearm. We chose these muscles as actuating them turns their wrist and forearm such that it either moves away from or towards the player's torso, depending on the muscular structure of the player's hand. The choice of the muscle is how we made the player's movement ambiguous, which resulted in the concealing of the EMS hand's movement until the actual movement occurred during gameplay. A player's hands scores points in the following way: a) If a player's non-EMS hand can slap their EMS hand, then the non-EMS hand gets one point and, b) If the EMS hand can dodge the slap, then the EMS hand gets one point.

Players are free to choose the number of rounds, and they note their score mentally. The intensity and the duration of the actuation remain the same throughout the game.

### 3.3 Designing *3-4-5*

*3-4-5* is a number-counting *hand-game*. It is inspired by the traditional game of *Odds-and-evens* that is played with at least two players. A two-player version is described using Fig. 4 (A, B, C).

Our version of the Odds-and-evens game can be played by one player. We actuate the middle and ring fingers of the EMS hand, showing either a 3, 4 or 5 (hence the game's name). The starting position of the player's hands is shown in Fig. 1D. Unlike the traditional game where the fists of both the players are closed, the EMS hands need to be kept open in this game as the EMS can only actuate finger movements such that they curl and close inwards, determining the remaining fingers as the rolled number. The start is the same as in section 3.2, i.e., pressing the button, which makes their wrist gently curve three times inwards metronomically. The player then moves their non-EMS hand to show a number, which sends an input to the accelerometer. This input to the accelerometer triggers the two electrodes attached to the player's left posterior forearm, i.e., the flexor digitorum profundus muscle, to facilitate motor movement of the ring and index finger. The EMS hand can roll three numbers: a) When both electrodes are triggered, the EMS hand rolls a "3" by closing the middle and ring finger, b) when only one electrode is triggered, the EMS hand rolls a "4" by closing either the middle or ring finger and, c) when no electrode gets triggered, the EMS hand rolls a "5" as no finger closes.

The fingers shown by the hands are added to decide if the hand associated with "evens" or "odds" won. Player's make a mental note of their score. Also, there is no game audio of any sort besides the clicking of the mechanical relays that trigger the EMS channels, which will be replaced with solid-state relays in a future version.

## 3.4 Study Design and Analysis

An informal pilot study was conducted with four participants within our lab. The mean age is 24.5 years, and the standard deviation is 4.97 years. The study began by explaining the basic principles behind EMS. Then, calibration began: the electrodes were initially placed on the locations shown in Fig. 2(B, C and D). The calibration was done by turning the intensity dial-up or down on the EMS device. They were also able to adjust the placement of the electrodes to suit their body such that they facilitated the desired movement for each game. The calibration could either be done by turning the intensity dial-up or down using a store-bought EMS or connect to the custom EMS device directly and trigger the electrodes by pressing the digital push button. Upon playtesting both the games, each participant was interviewed for approximately 20 minutes to understand their experiences using the laddering technique [37]. Interviews were transcribed and consisted of 252 units of data. Each data unit consists of a question asked by the interviewer and the answer given by a participant. An inductive thematic analysis [2] was performed by the first and fourth author to deduce 53 codes (see A1), which we grouped into three themes as discussed in section 4.

## 4 DISCUSSING PLAYER EXPERIENCES AS THEMES

Overall, participants liked playing the EMS games. P1 reported, "it was scary at first, to be honest, but it felt nice over time, in a weird way". We note that three of four participants liked 3-4-5 over




Figure 2: (A) - game setup and components. Initial electrode placement for Slap-me-if-you-can (B and C), 3-4-5 (D).



Figure 3: (A, B, C) - Original version of *Hot-hands*. (A) - Starting position of John and Doe. (B) - Doe successfully slaps John. (D) - John dodged Doe's slap. (D, E, F) - Original version of the Odds-and-evens game.



Figure 4: (A, B, C) - Original version of the Odds-and-evens game. (D and E) - John ("odds") and Doe ("evens") shaking fists. (C) - John rolls a "2" and Doe rolls a "4", a total of 6 (=4+2), thus Doe wins this round of play.

*Slap-me-if-you-can* due to the delay caused by the EMS hand while moving it. In this section, we unpack the player experience by articulating three overarching themes: a) Gameplay experiences and influence of EMS hardware, b) Interaction with EMS and its calibration process and, c) Shared control and its effect on playing EMS games.

## 4.1 Gameplay Experiences and Influence of EMS Hardware

In this theme, we discuss the gameplay and the effect of the hard-ware on participants' experiences while playing the EMS games. This theme has two sub-themes: a) Tactics of playing EMS games and b) Tactics and EMS specificities.

4.1.1 Tactics of playing EMS games. All the participants had fun playing the EMS games but had preferences of their own. P3 specifically spoke about competitiveness and said, "I enjoyed playing both the games, but I liked 3-4-5 more because it required me also to think and not just move my hand". P1 added and said, "I think mentally outperforming a machine is more interesting than physically outperforming it because a machine can usually outperform a human mind". P2 said, "I think the Slap-me-if-you-can game was more interesting as I was able to figure out how the 3-4-5 game works easily". Their "bodily stiffness" enhanced this randomness in 3-4-5 during gameplay. P1 said, "In 3-4-5 I noticed that it was ambiguous as to what the machine was trying to get my hand to do. I probably was trying too hard to keep my arm in a certain position". For 3-4-5, participants strategised in multiple ways. P1 was prepping before the game round and said, "I was thinking of what number to roll with my non-EMS hand and already kept my fingers ready because the EMS cannot see me, unlike if I was playing this game with someone else". P3, who initially started playing a game of three rounds, lost two and immediately increased the number of rounds to five and said, "the EMS hand cannot stop me if I change rules mid-game".

4.1.2 Tactics and EMS specificities. Two participants reported an element of surprise when experiencing the hardware during game-play and in different ways. P1 spoke about the sound produced by the mechanical relays in the custom EMS circuit and said, "it is nice feedback because the sound produced indicates that the accelerometer got detected and the electrodes are about to pass electricity through my body". P3 described how she was surprised by the way electrodes moved the hand while playing Slap-me-if-you-can and said, "When I play this game with my friends, I usually move my hands downwards. The EMS moving my hand either towards me or away from me was surprising".

# 4.2 Interacting with and the Calibration Process Using EMS

This theme discusses the emotions experienced by interacting with the EMS and describes how players felt about the calibration process. It has two sub-themes: a) Interacting with electrical muscle stimulation and 2) Calibration process as a form of playfully learning about oneself.

4.2.1 Interacting with Electrical Muscle Stimulation. P1 felt a sense of weird fun and said, "it was a really weird feeling and I found it funny. It's like laughing when you make yourself dizzy by spinning around". P1 also spoke about their journey from being scared to comfortable and later experimental and said, "there's a little bit of an apprehension, but then after a bit it felt nice. After feeling this, I was doing it just for fun stimulating my own hand beyond the game". P3 reported on her experiences with EMS and said, "It was nerve wracking at first. However, it was fun as well, not being able to know what to expect." P2 spoke about their expectation they had before coming into the study and said, "I expected the EMS to have a mind of its own and it'll just keep moving my hand, however, after playing the games, I realised I had a wrong notion".

4.2.2 Calibration process as a form of playfully learning about oneself. All participants agreed that the calibration process was essential to calibrate the electrodes on their forearm for different games and helped learn about the relationship between these muscles and body movement. P2 said, "it was interesting to know that different areas of my hand muscles did different things to my hand movement. This also helped me understand my body biologically". P3, who studies physiology, was surprised and said, "It never occurred to me how many different movements you could get by stimulating just the lower part of your arm". P4 said, "calibration is interesting in itself because you're learning about how your bodies are connected to itself". Participants also spoke about how the calibration process makes the invisible, visible, i.e., clarified to them about how the EMS worked. P1 said, "I did appreciate that you let me get a comfortable sense of how high I wanted the voltage to be before I started playing the game. It just felt safer and helped me ease into the study".

# 4.3 Shared Control and its Effect on Playing EMS Games

In this theme, we discuss participants' experiences sharing their control over their body with the EMS and how it affected their experience. It has two sub-themes: a) Sharing control and the dilemma of ownership and 2) Effect of shared control on interpreting the game outcome.

4.3.1 Sharing Control and the dilemma of ownership. Participants spoke about how they tested the amount of control they had over the EMS. P2 said, "I tried to resist the movement being created by the electrical stimulation. Although I was resisting, I could still feel it fight a little bit against my control". We note that P2 wanted to know they were in control and said, "I feel like if you don't have any control over your arm, it's a bit scary". P1 shared this sentiment and said, "it does make you feel a bit more relaxed knowing you still have control of your own body". When EMS actuated the movement, participants were unsure of who was controlling their arm. P1 said,

"it was odd to watch your body move and not entirely be sure about whether you were doing it or the computer was doing, or like, sorry the EMS was doing it". P1 said, "occasionally I would catch myself asking, was that me or the EMS? Do I know what is about to happen?". P3 added and said, "I think it just sort of didn't feel like it wasn't me".

4.3.2 Effect of shared control on interpreting the game outcome. Participants also spoke about how sharing control with the EMS affected their experience of playing the games. P1 said, "I didn't feel in control of my arm. Although again, I felt like I relinquished control purposely and made my arm relax so that EMS could have better control over my game". While participants acknowledged that it was their arm, they referred to it as someone or something else when speaking during the interview and playing the game. P3 said, "I don't know if you noticed, but at one point, I said, oh, 'he won' when the EMS had won. So, I think I just sort of see the computer as this other being and in this case a boy/man I suppose [laughs out loudly]". This led to players thinking about alternative game strategies. P1 said, "Confusing to be honest, because I had to remember that I had to do something with his hand rather than throw it. So, I decided ahead of time what number I was going to roll. I could then focus on seeing what the other hand resulted in".

#### 5 LIMITATIONS AND FUTURE WORK

We acknowledge a slight delay in slap while playing <code>Slap-me-if-you-can</code> because of using mechanical relays, which could have resulted in participants liking <code>3-4-5</code> more. Therefore, we are working towards reducing the hardware's delay and improving the competitiveness of the <code>Slap-me-if-you-can</code>. We will also design the electrode triggering algorithm to represent behaviours better when playing the original <code>Hot-hands</code> game for future work. The algorithm could include features such as the EMS hand not reacting sometimes or recognise fake slaps by the right hand. Moreover, we understand that our findings could be skewed due to the novelty of playing such games. The existing technical setup is not very portable and hinders studying these games outside a lab setting, enhancing our understanding of EMS game experiences in-the-wild [5, 35]. Therefore, we are in the process of minimising the technical setup to make it wearable.

### 6 CONCLUSION

In conclusion, with the design of these two games inspired by traditional hand-games, game designers could gather insights into understanding EMS games. We showed that these games that traditionally require two players can now be played using our own body by sharing bodily control with an EMS. Furthermore, we articulated the experiences of participants playing the games as themes. Ultimately, by understanding the design of EMS games, we aim to extend our knowledge on designing movement-based games.

#### **ACKNOWLEDGMENTS**

Rakesh Patibanda, Aryan Saini, Florian 'Floyd' Mueller and Elise van den Hoven thank the Australian Research Council for their support. We would also like to thank our participants who volunteered by giving us their time and valuable feedback. Any opinions, findings, and conclusions or recommendations expressed in this

material are those of the authors and do not necessarily reflect the views of any funding agencies.

### REFERENCES

- [1] Nadia Bianchi-Berthouze, Whan Woong Kim, and Darshak Patel. 2007. Does Body Movement Engage You More in Digital Game Play? and Why? Springer Berlin Heidelberg, 102-113. http://link.springer.com.ezproxy.lib.rmit.edu.au/chapter/ 10.1007/978-3-540-74889-2\_10
- [2] Virginia Braun and Victoria Clarke. 2006. Using thematic analysis in psychology. Qualitative Research in Psychology 3, 2 (Jan 2006), 77-101. https://doi.org/10. 1191/1478088706qp063oa
- [3] Richard Byrne, Joe Marshall, and Florian "Floyd" Mueller. 2016. Balance Ninja: Towards the Design of Digital Vertigo Games via Galvanic Vestibular Stimulation. In Proceedings of the 2016 Annual Symposium on Computer-Human Interaction in Play (CHI PLAY '16). Association for Computing Machinery, 159-170. https: //doi.org/10.1145/2967934.2968080
- [4] Licia Calvi, Marloeke Van Der Vlugt, and Sofie Ronduite. 2016. Body as Play. Body, Space & Technology 15, 00 (Jan 2016). https://doi.org/10.16995/bst.15
- [5] Alan Chamberlain, Andy Crabtree, Tom Rodden, Matt Jones, and Yvonne Rogers. 2012. Research in the wild: understanding "in the wild" approaches to design and development. In Proceedings of the Designing Interactive Systems Conference (DIS '12). Association for Computing Machinery, 795-796. https://doi.org/10. 1145/2317956.2318078
- [6] chrishillcs. [n.d.]. The Electronette (EMS). https://www.instructables.com/The-Electronette-an-HCI-Device-for-Tactile-Interac/
- [7] Susan M. Durojaiye. 1977. Children's Traditional Games and Rhymes in Three Cultures. Educational Research 19, 3 (Jun 1977), 223-226. https://doi.org/10.1080/ 0013188770190307
- [8] Mohammad Fauziddin and Mufarizuddin Mufarizuddin. 2018. Useful of Clap Hand Games for Optimalize Cogtivite Aspects in Early Childhood Education. Jurnal Obsesi: Jurnal Pendidikan Anak Usia Dini 2, 22 (Dec 2018), 162-169. https: //doi.org/10.31004/obsesi.v2i2.76
- [9] Shaun Gallagher and Dan Zahavi. 2019. Phenomenological Approaches to Self-Consciousness (summer 2019 ed.). Metaphysics Research Lab, Stanford University. https://plato.stanford.edu/archives/sum2019/entries/self-consciousnessphenomenological/
- [10] Jayden Garner, Gavin Wood, Sandra Danilovic, Jessica Hammer, and Florian Mueller. 2014. Intangle: exploring interpersonal bodily interactions through sharing controllers. In Proceedings of the first ACM SIGCHI annual symposium on Computer-human interaction in play (CHI PLAY '14). Association for Computing Machinery, 413-414. https://doi.org/10.1145/2658537.2661306
- [11] Jayden Garner, Gavin Wood, Sebastiaan Pijnappel, Martin Murer, and Florian Mueller. 2014. i-dentity: innominate representation as engaging movement game element. In CHI '14 Extended Abstracts on Human Factors in Computing Systems (CHI EA '14). Association for Computing Machinery, 375-378. https: //doi.org/10.1145/2559206.2574812
- [12] Jayden Garner, Gavin Wood, Sebastiaan Pijnappel, Martin Murer, and Florian "Floyd" Mueller. 2013. Combining moving bodies with digital elements: design space between players and screens. In Proceedings of The 9th Australasian Conference on Interactive Entertainment: Matters of Life and Death (IE '13). Assocition for Computing Machinery, 1–10. https://doi.org/10.1145/2513002.2513014
- [13] William W. Gaver, Jacob Beaver, and Steve Benford. 2003. Ambiguity as a resource for design. In Proceedings of the SIGCHI Conference on Human Factors in Computing Systems (CHI '03). Association for Computing Machinery, 233-240. https://doi. org/10.1145/642611.642653
- [14] Gunter Gebauer. 2019. The Creativity of the Hand. Journal of Aesthetics and Phenomenology 6, 2 (Jul 2019), 185-193. https://doi.org/10.1080/20539320.2019.
- [15] Kathrin Gerling, Ian Livingston, Lennart Nacke, and Regan Mandryk. 2012. Full-Body Motion-Based Game Interaction for Older Adults. In Proceedings of the SIGCHI Conference on Human Factors in Computing Systems (CHI '12). Association for Computing Machinery, 1873-1882. https://doi.org/10.1145/2207676.2208324 event-place: Austin, Texas, USA.
- [16] Alice Bertha Gomme. 2008. The Traditional Games Of England, Scotland And Ireland - Vol. II. Wheeler Press.
- [17] Akbari Hakimeh, Abdoli B, Shafizadeh Mohsen, Khalaji H, Haji Hosseini S, and Ziaei V. 2009. THE EFFECT OF TRADITIONAL GAMES IN FUNDAMENTAL MOTOR SKILL DEVELOPMENT IN 7-9 YEAR-OLD BOYS. 19, 2 (Jan 2009),
- [18] Hj Sholatul Hayati, Myrnawati Ch, and Moch Asmawi. 2017. EFFECT OF TRA-DITIONAL GAMES, LEARNING MOTIVATION AND LEARNING STYLE ON CHILDHOODS GROSS MOTOR SKILLS. 5, 7 (2017), 14.
- [19] Perttu Hämäläinen, Joe Marshall, Raine Kajastila, Richard Byrne, and Florian "Floyd" Mueller. 2015. Utilizing Gravity in Movement-Based Games and Play. In Proceedings of the 2015 Annual Symposium on Computer-Human Interaction in Play (CHI PLAY '15). Association for Computing Machinery, 67-77.

- https://doi.org/10.1145/2793107.2793110 event-place: London, United Kingdom. [20] Katherine Isbister and Christopher DiMauro. 2011. Waggling the Form Baton:
- Analyzing Body-Movement-Based Design Patterns in Nintendo Wii Games, Toward Innovation of New Possibilities for Social and Emotional Experience. Springer, 63-73. https://doi.org/10.1007/978-0-85729-433-3\_6
- [21] Saima Khalid. 2008. Value of traditional games. Nurture 5 (Dec 2008), 19-21.
- [22] J. Knibbe, A. Alsmith, and K. Hornbæk. 2018. Experiencing Electrical Muscle Stimulation. Proc. ACM Interact. Mob. Wearable Ubiquitous Technol. 2, 3 (Sep. 2018). https://doi.org/10.1145/3264928
- [23] Zhuying Li, Rakesh Patibanda, Felix Brandmueller, Wei Wang, Kyle Berean, Stefan Greuter, and Florian "Floyd" Mueller. 2018. The Guts Game: Towards Designing Ingestible Games. In Proceedings of the 2018 Annual Symposium on Computer-Human Interaction in Play (CHI PLAY '18). Association for Computing Machinery, 271-283. https://doi.org/10.1145/3242671.3242681 event-place: Melbourne, VIC,
- [24] Pedro Lopes and Patrick Baudisch. 2017. Interactive systems based on electrical muscle stimulation. In ACM SIGGRAPH 2017 Studio (SIGGRAPH '17). Association for Computing Machinery, 1-2. https://doi.org/10.1145/3084863.3084872
- [25] Pedro Lopes, Alexandra Ion, Willi Mueller, Daniel Hoffmann, Patrik Jonell, and Patrick Baudisch. 2015. Proprioceptive Interaction. In Proceedings of the 33rd Annual ACM Conference on Human Factors in Computing Systems (CHI '15). Association for Computing Machinery, 939-948. https://doi.org/10.1145/2702123. 2702461 event-place: Seoul, Republic of Korea.
- Pedro Lopes, Alexandra Ion, Willi Mueller, Daniel Hoffmann, Patrik Jonell, and Patrick Baudisch. 2015. Proprioceptive Interaction. In Proceedings of the 33rd Annual ACM Conference on Human Factors in Computing Systems (CHI '15). Association for Computing Machinery, 939-948. https://doi.org/10/gj37np
- Knut Løndal. 2010. Children's Lived Experience and their Sense of Coherence: Bodily Play in a Norwegian After-school Programme. Child Care in Practice 16, 4 (Oct 2010), 391-407. https://doi.org/10/fv27m9
- [28] Bernhard Maurer. 2016. Embodied Interaction in Play: Body-Based and Natural Interaction in Games, Springer International Publishing, 378-401, https://doi. org/10.1007/978-3-319-46152-6 15
- Robb Mitchell, Andreas Fender, and Florian Floyd Mueller. 2016. HandyFeet: Social Bodily Play Via Split Control of a Human Puppet's Limbs. In Proceedings of the TEI '16: Tenth International Conference on Tangible, Embedded, and Embodied Interaction (TEI '16). Association for Computing Machinery, 506-511. https: //doi.org/10/gj6p7n
- [30] Florian Mueller and Katherine Isbister. 2014. Movement-based game guidelines. In Proceedings of the SIGCHI Conference on Human Factors in Computing Systems (CHI '14). Association for Computing Machinery, 2191–2200. https://doi.org/10/ggcj93
- Florian "Floyd" Mueller, Richard Byrne, Josh Andres, and Rakesh Patibanda. 2018. Experiencing the Body as Play. In Proceedings of the 2018 CHI Conference on Human Factors in Computing Systems (CHI '18). Association for Computing Machinery, 1-13. https://doi.org/10/gj5sjr
- [32] Florian "Floyd" Mueller, Darren Edge, Frank Vetere, Martin R. Gibbs, Stefan Agamanolis, Bert Bongers, and Jennifer G. Sheridan. 2011. Designing sports: a framework for exertion games. In  $Proceedings\ of\ the\ SIGCHI\ Conference\ on\ Human$ Factors in Computing Systems (CHI '11). Association for Computing Machinery, 2651-2660. https://doi.org/10/fgmsh9
- [33] Rakesh Patibanda, Florian "Floyd" Mueller, Matevz Leskovsek, and Jonathan Duckworth. 2017. Life Tree: Understanding the Design of Breathing Exercise Games. In Proceedings of the Annual Symposium on Computer-Human Interaction in Play (CHI PLAY '17). Association for Computing Machinery, 19-31. https: //doi.org/10.1145/3116595.3116621 event-place: Amsterdam, The Netherlands.
- [34] Louise Petersen Matjeka, Mads Hobye, and Henrik Svarrer Larsen. 2021. Restraints as a Mechanic for Bodily Play. In Proceedings of the 2021 CHI Conference on Human Factors in Computing Systems (CHI '21). Association for Computing Machinery, 1–14. https://doi.org/10/gj6p62
- [35] Yvonne Rogers and Paul Marshall. 2017. Research in the Wild. Synthesis Lectures on Human-Centered Informatics 10, 3 (Apr 2017), i-97. https://doi.org/10.2200/ S00764ED1V01Y201703HCI037
- [36] Jennifer L. Savner and Katherine E. Tapscott. 1998. Early Sensory Skills. Focus on Autism and Other Developmental Disabilities 13, 3 (1998), 191. https://doi.org/ 10.1177/108835769801300313
- Vero Vanden Abeele, Bieke Zaman, and Dirk De Grooff. 2012. User EXperience Laddering with Preschoolers: Unveiling Attributes and Benefits of Cuddly Toy Interfaces. Personal Ubiquitous Comput. 16, 4 (April 2012), 451-465. https: //doi.org/10.1007/s00779-011-0408-y
- [38] Florian "Floyd" Mueller, Rakesh Patibanda, Richard Byrne, Zhuying Li, Yan Wang, Josh Andres, Xiang Li, Jonathan Marquez, Stefan Greuter, Jonathan Duckworth, and et al. 2021. Limited Control Over the Body as Intriguing Play Design Resource. In Proceedings of the 2021 CHI Conference on Human Factors in Computing Systems (CHI '21). Association for Computing Machinery, 1-16. https://doi.org/10/gj5sh7

## A APPENDIX

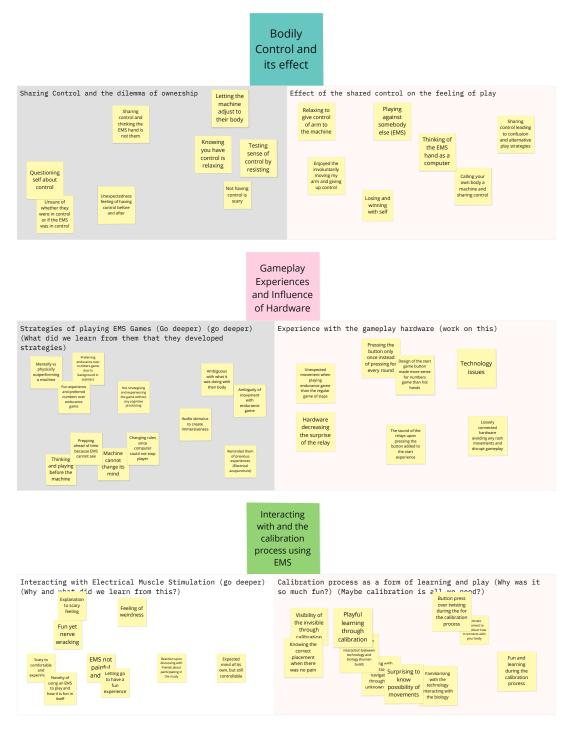


Figure A1: Groupings of themes and codes codes we deduced from thematically analysing the interview data.

## **Technical Setup**

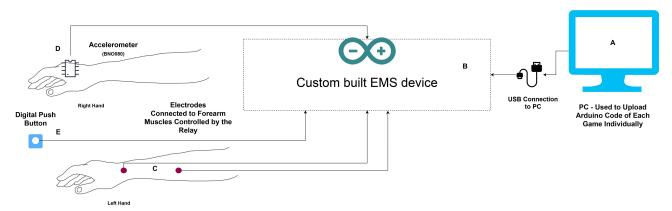


Figure A2: Shows a schematic diagram. (A) PC - the unit is used to upload game code and power the EMS that has a microcontroller (B). The electrodes on the player's left forearm (C) are connected to the EMS. (D) and (E) are the accelerometer and button connected to the microcontroller.